

New Hire Onboarding Frequently Asked Questions





Frequently Asked Questions

<u>Pay / Paystub</u>
I) How is pay calculated? I thought I would get paid by the hours worked?
2) Where do I view my paystub information? Where is the pay schedule located?

3) What does Section 3121 (on my paystub) mean?

Leave and Leave Forms: Vacation, Sick, Personal

- 4) What is the process to request vacation? Personal time? Sick day?
- 5) How are vacation and sick time calculated?
- 6) Where do I find the amount of leave time I have available?

Benefits and Retirement

7) How/When do I sign up for benefits?

8) What are the FRS (Florida Retirement System) rules if I am coming from a previous role that offered FRS?

9) Why is FRS (Florida Retirement System) deducted on my paystub and haven't signed up for benefits?

Work Days and Hours

10) How do I report hours worked?

II) What are the (paid) holidays that we are closed?

Miscellaneous

12) Who do I contact for questions?



Frequently Asked Questions- Pay/Paystub

I) How is my pay calculated? I thought I would get paid by the hours worked.

Equal Pay is:

- $\,\circ\,$ Annual salary spread evenly over the entire year.
- Same amount each pay day

(Regardless of how many days worked that pay period)

Calculation:

<u>Calendar Days * Hours per Day * Hourly Rate</u> 24 pays

Example:

• The days worked and check amounts may vary if you start late in the school year.



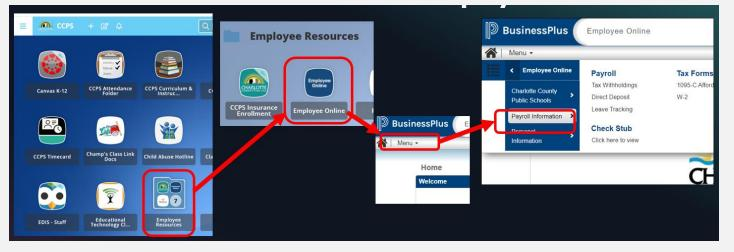
Frequently Asked Questions- Pay/Paystub

2) Where do I view my paystub information? Where is the pay schedule located?

Employee Online

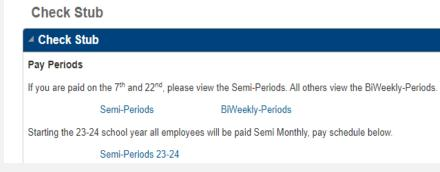
Employees can access their paystubs in Employee Online, as well as many other valuable resources such as: W-2s, Leave Tracking, Direct Deposit, Tax Withholdings.

Employee Online is found in ClassLink > Employee Resources > Employee Online



Pay Schedule

The school year pay schedule is located above the check stubs in Employee Online (see example below).





Frequently Asked Questions- Pay/Paystub

3) What does Section 3121 (on my paystub) mean?

3121 is a pre-tax deduction for substitutes.

A 3121 plan or "FICA alternative plan" is a plan for seasonal, part-time, and temporary employees that replaces Social Security, that provides retirement benefits, and has an accrued benefit or receives an allocation under the system that is comparable to the benefits the employee would have or receive under Social Security.

For more information visit:

https://www.keenan.com/Redirects/Keenan-Content/the-abcs-and-123s-of-3121-plans



Frequently Asked Questions- Leave & Leave Forms

4) What is the process to request vacation? Personal time? Sick day?

- a) Submit the request in TCP.
 - a) Vacation can not be used for the first 6 months of employment
 - b) Vacation must be approved in advance.
 - c) Personal leave must be requested at least two (2) work days before the leave would begin.
- b) Request a substitute if you are a school site employee. This is done using SmartFind. SmartFind is accessed in ClassLink, select Employee Resources, then select SmartFind.



Frequently Asked Questions- Leave & Leave Forms

Contracted Work Days	Number of Sick Days Accured
189 or more, but fewer than 194	9 Days
194 or more, but fewer than 215	10 Days
215 or more, but fewer than 242	11 Days
242 or more	12 Days

5) How are vacation and sick time calculated?

Vacation and sick time accrue per below.

Sick Days

- Teachers: 4 Advanced Sick Days on 1st Pay
- Classified Employee: 4 Advanced Sick Days after one month
- From there forward:

I Sick Day after I full month worked
I Sick Day is Earned Monthly through February or March (depending on calendar- see chart above)

Personal Days (allocation of sick time)

6 personal days per school year

IMPORTANT: Personal time is a subset of sick time. Personal time is charged against sick time.

Vacation Days

- Only 252-day calendar employees earn vacation
- Cannot be used the first 6 months of employment
- I earned for each whole month worked





Frequently Asked Questions- Leave & Leave Forms

6) Where do I find the amount of leave time I have available?



Personal time is charged against sick time.

IMPORTANT: Personal time is a subset of sick time.

Employee Online

Leave time is viewable to all employees in Employee Online.

8

Sick

Hours

Personal Leave



Frequently Asked Questions- Benefits

7) How/When do I sign up for benefits?



Watch for the email

Employees will be notified via email when they become eligible and with instructions on signing up for benefits.

Employees in a benefits-earning position are eligible for group health insurance on the first day of the month following **forty-three (43) days** of continuous employment.

For example, if your date of hire is August 6, you are eligible for coverage on October 1.

It is important all new benefit eligible employees check their Charlotte County Public Schools email regularly for time-sensitive communications regarding their benefit enrollment window. They will receive detailed instructions on how to enroll using the Plan Source website (<u>https://benefits.plansource.com/</u>).

If you have questions after you have been notified you are eligible to sign up for benefits, contact your Human Resources representative.



Frequently Asked Questions- Benefits

8) What are the FRS (Florida Retirement System) rules if I am coming from a previous role that offered FRS?

There are termination requirements and reemployment limitations that affect your retirement benefit if you are employed with FRS participating employers during the first 12 calendar months after your DROP termination date.

- If you return to work during the first six calendar months after your DROP termination date, you are not retired. Your retirement application is voided and you must repay all retirement benefits.
- You may not receive both a salary and a retirement benefit in the same month during the seventh through twelfth calendar months after your DROP termination date.
- Your retirement benefits are forfeited for the months you are employed by an FRS employer during the reemployment limitation period.

For more information visit: https://www.myfrs.com/Faq Rehires.htm





Frequently Asked Questions- Benefits

9) Why is FRS (Florida Retirement System) deducted on my paystub and I haven't signed up for benefits?

The FRS requires all members (participating employers) to contribute 3% employee contributions. Employee contributions to FRS are required to be deducted pre-tax from all employees.

Employee contributions are paid on a pretax basis. Your salary will be reduced by the amount of the employee contribution before determining the federal income tax deduction.

For more information visit: https://www.myfrs.com/Faq_Employees.htm#employees7





this is my office!



Frequently Asked Questions- Work Days and Hours

10) How do I report hours worked?



All hours worked must be reported in Time Clock Plus (TCP).

TCP - Time Clock

TCP is available from ClassLink (see icon to the left).You also can clock in from any physical wall clock or a mobile device.

Contact your site administrator with any questions.

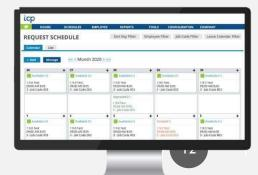
Time Clock



Mobile Device









Frequently Asked Questions-Work Days and Hours

II) What are the (paid) holidays that we are closed?

Employee calendars are available on <u>www.yourcharlotteschools.net</u>.

11.

On the website, select:

- Employees (drop down menu)
- Employee Resources
- Employee Calendars (from left menu)

Contracted Work Days per Year	Number of Paid Holidays	
194 or More, but Fewer than 226	4 Holidays	
227 or More, but Fewer than 246	5 Holidays	
247 or More	6 Holidays	

CHARLOTTE COUNTY PUBLIC SCHOOLS					
Home District Departments	Schools	Parents & Students	Community	Employees N	ews Job Opportunities
EMPLOYEES HOME			Charlotte County	Employees Home Employee Resources	Employees Home > Employee Cale
Employees Home		Regular Scho Calendars	ol	Web Services	ound School
Employee Resources		Calendars		Teachers Florida Abuse Hotline	ars
Web Services				Employee Calendars	
→ Teachers	/	2024-2025		Employee Evaluation	·)25
Florida Abuse Hotline		🖻 <u>189 Day Calendar</u>		A Farly	Head Start Calendar
Employee Calendars		최 <u>195 Day Calendar</u> 최 <u>197 Day Calendar</u>		🖻 <u>189 C</u>	<u>Head Start Calendar</u> Round School Calendar Day Year Round Calendar
Employee Evaluation		 <u>205 Day Calendar</u> <u>215 Day Calendar</u> <u>221 Day Calendar</u> 		A 197D	Day Year Round Calendar Day Year Round Calendar Day Year Round Calendar
ightarrow Employee Benefits		230 Day Calendar 252 Day Calendar		月 215 D	ay Year Round Calendar Day Year Round Calendar
 Experian 		A Regular School Cal	<u>endar</u>		

DISTRICT HOME

SELECT A SCHOOL ->



Frequently Asked Questions

12) Who do I contact for payroll or benefit questions?

The school secretary or person that processes timesheets.

If there are additional questions they are unable to answer, please email:

- Benefit questions to: <u>HR@YourCharlotteSchools.net</u>
- Payroll questions to: <u>Payroll@YourCharlotteSchools.net</u>



Summary of Frequently Asked Questions

	Question	Response		
Paystub	 I) How is my pay calculated? I thought I would get paid by the hours worked? 	 Equal Pay is: Annual salary spread evenly over the entire year. Same amount each pay day (Regardless of number of days worked that pay period) Calculation: <u>Calendar Days * Hours per Day * Hourly Rate</u> 24 pays 		
Pay /	2) Where do I view my paystub information? Where is the pay schedule located?	-Employees can access paystubs in Employee Online, as well as many other valuable resources such as:W-2s, Leave Tracking, Direct Deposit, Tax Withholdings. Employee Online is found in ClassLink > Employee Resources > Employee Online -Pay Schedule is located above check stubs in Employee Online.		
	3) What does Section 3121 (on my paystub) mean?	3121 is a FICA Alternative Plan pre-tax deduction for substitutes. For more information visit: https://www.mymidamerica.com/employers/retirement-plan-solutions/3121-fica-alt-plan/		
	4) What is the process to request vacation? Personal time? Sick day?	This is a two step process: a) Communicate the request via email or phone with your administrator and site contact that processes timesheets. b) Complete a TCP Leave Request.		
Leave	5) How is vacation and sick time calculated?	 Sick Days Teachers: 4Advanced Sick Days on Ist Pay Classified Employee: 4Advanced Sick Days after one month I Sick Day after I full month worked I Sick Day is Earned Monthly through February or March (depending on calendar) Vacation Days (only 252-day calendar) Cannot be used the first 6 months of employment I earned for each whole month worked Personal Days (allocation of sick time) 6 personal days per school year 		

Summary of Frequently Asked Questions

	Question	Response
Leave	6) Where do I find the amount of leave time I have available?	Leave time is viewable to all employees in TCP. TCP is found in ClassLink. IMPORTANT: Personal time is a subset of (within) sick time. Personal time is charged against sick time.
Benefits / Retirement	7) How/When do I sign up for benefits?	 Employees receive an email when they become eligible to sign up for benefits. Employees in a benefits-earning position are eligible for group health insurance on the first day of the month following forty-three (43) days of continuous employment. Employees sign up through the Plan Source website (https://benefits.plansource.com/).
	8) What are the FRS (Florida Retirement System) rules if I am coming from a previous role that offered FRS?	There are termination requirements and reemployment limitations that affect your retirement benefit if you are employed with FRS participating employers during the first 12 calendar months after your DROP termination date. For more information visit: https://www.myfrs.com/Faq_Rehires.htm
Ben	9) Why is FRS (Florida Retirement System) deducted on my paystub and I haven't signed up for benefits?	The FRS requires all members (participating employers) to contribute 3% employee contributions. For more information visit: https://www.myfrs.com/Faq_Employees.htm#employees7
Hours	10) What are the (paid) holidays we are closed?	Employee calendars are available on <u>www.yourcharlotteschools.net</u> .
Ĥ	II) How do I report hours worked?	All hours worked are reported in TCP. Contact your site administrator with any questions.
Misc	I2) Who do I contact for questions?	 For any additional payroll or benefit questions contact your school secretary or person that processes timesheets. Additional contacts can be reached via email at: Benefit questions: HR@YourCharlotteSchools.net Payroll questions:

New Hire Onboarding Frequently Asked Questions



ThankYou

17