# **Houston County Schools**


# **Neglected and Delinquent Guidebook**

Mr. Brandy White Superintendent

Derrick Morris
Federal Programs Director

Brandy White Approved by: Superintendent

9/13/2021 Date



Providing a Continuum of Education for Delinquent Youths



Alabama State Department of Education Transition Design Team Members

**Tobithean Alexander**, Counselor, Department of Youth Services

Earnestine Bradford, Transition Counselor, Montgomery County Public Schools

Coaky Cook, Instructional Support, Birmingham City Schools

Melissa Ford, School Counselor, Geneva County Schools

**Dr. Cary Grant**, Director, Student Welfare & Social Services, Huntsville City Schools

Emmett Johnson, Education Director, Safetynet

Wanda Langley, Education Specialist, School Counselling, Alabama State Department of Education

Illya Lawrence, Education Director, Lee County Youth Detention Center

Robbie Mangum, Education Administrator, Alabama State Department of Education

Edmund Moore, Federal Programs Coordinator, Alabama State Department of Education

Marcus Roberts, Education Specialist, Montgomery County Schools

LaDonna Rudolph, State Homeless Coordinator, Alabama State Department of Education

**Dr. Tracy Smitherman**, Curriculum and Federal Programs Coordinator, Department of Youth Services

**Julie Turner**, State Neglected and Delinquent Coordinator, Alabama State Department of Education

**Treba Young**, E-Gap Manager and Neglected and Delinquent Coordinator, Mobile County Public School System

#### Introduction

Research suggests one of the most important keys to rehabilitating adjudicated youths is transition. However, transition should not begin at a student's exit from the adjudicated system. The transition should begin at the student's entrance into the system to ensure a continuum of education to better provide more choices to adjudicated youths upon exiting the adjudicated system. Because of the varying needs and characteristics of students in the adjudicated system, no agency can implement a successful transition piece in isolation. State agencies, LEAs, parents, families, and community organizations can all potentially help students make a successful transition. Student transition cannot be treated as a supplemental piece of the student's rehabilitation but an essential piece of the student's transition. While each student's transition should be individualized, it is essential to have a process in place to ensure transition activities occur.

The goal of this guidebook is to provide individual and effective transition practices for all adjudicated students. The goal of transition is to reintegrate individual students into their homes, communities, peer groups, schools, and/or work settings successfully.

This guidebook was developed by a design team of practitioners from Local Education Agencies, Adjudicated Youth Facilities, and members of the Alabama State Department of Education. This guidebook is to assist in the transition into adjudicated facilities and back into regular education and job situations. This guidebook is to assist Local Education Agencies (LEAs) and facilities develop procedures for transition. The guidebook contains suggested best practices.

### **Definitions in the Transition Process**

**Transition Plan (TP)**—A plan that address the academic reentry goals, career and employment goals and the recommended educational placement for the student. **Individualized Educational Plan (IEP)**—a plan developed to ensure that a child who has a disability identified under the law and is attending an elementary or secondary educational institution receives specialized instruction and related services.

**Special Education Services**— the purpose of Special Education Services is to foster positive educational outcomes for all students with special needs.

#### **Academic Assessments**

Aspire
Aspire 10
ACCESS for ELs
Alabama Alternate Assessment
ACT
WorkKeys
Tests of Adult Basic Education (TABE)
GED

#### **Academic Records**

Transcript
IEP (if student has one)
504 Assessment Data
English Learner's Plan (EL Plan)
Current Grades
Academic Detail Progress Report (List of all grades used to determine overall grade)
Certification Statements
Immunization Paperwork
Health Plans
Four year plan

#### **Exit/Transition Plans**

Exit/transition plans address "academic reentry goals, career and employment goals, and the recommended educational placement for the student." The transition plan should first be developed by the transition team upon student entry to the facility. The transition team should consist of the student, his/her parents or guardian, facility educational and treatment personnel, and community personnel from the student's home community. The transition plan should be used to guide the service delivery to the student while adjudicated, and it should link the facility team with the student's community support system (parent, "home" school guidance counselor, etc. The transition plan should remain fluid throughout the

student's adjudication. As the student progresses through the facility and education, transition needs and goals may change or need modification.

#### **Individual Educational Plans**

Federal and state laws require IEPs for all students with disabilities. Current IEPs should be maintained for all eligible students, and each facility's exceptional student education (Special Education) process should follow all of the required district, state, and federal guidelines for Special Education programs.

## **Adjudicated system Files**

Cumulative files are developed and maintained by Local Education Agencies and Identified Facilities personnel or providers under contract with the Alabama State Department of Education. The facility file is developed by facility personnel when a student first enters the facility. The facility file contains all of the youth's identifying information, including family information, contacts with the legal system, needs assessments, and all available educational information. Education records will be transmitted to the facility from the LEA by identified LEA personnel within 10 working days of the student's entry into the facility. The facility personnel will review a student's cumulative files as well as all other pertinent academic information to develop and academic plan that will transition back to the home school.

#### **Personnel Involved in the Transition Process**

Facility personnel, LEA personnel, parents and students should collaborate to write a successful transition plan for the student upon arrival at the facility. Facility administrators in conjunction with LEA personnel are responsible for identifying persons who will act as the internal and external support systems for the student while at the facility and upon return to the LEA. The transition plan, while fluid, is the plan of action throughout the student's stay at the facility and until transition out of the facility.

The following is a list of suggested personnel who should be involved in the transition process of students.

On-Site Facility Personnel	Community Personnel	LEA Personnel
<ul> <li>Transition Specialist</li> </ul>	• Student	Registrar
Guidance Counselor or Academic Advisor	Parent/Guardian	Home School Guidance     Counselor
Treatment Personnel	Juvenile Probation Officer	Home School Special     Education Personnel (when appropriate)
Instructional Personnel		Home LEA Alternative     Education or Dropout     Prevention Personnel
Behavioral Staff		
Social Worker		
Homeless Liaison		
Interventionist		

The student should be present during the creation of the transition plan. The transition plan should include the following components.

- Evaluation of student's current academic status upon entering the facility.
- Student needs assessment.
- Student goals to achieve while in the facility.
- Student goals upon exiting the facility.
- Plan for parental involvement.
- Student career goals and pathways to help the student reach these goals.

#### **Transition Team**

The transition team should be made up of individuals working on behalf of the student within the facility and community support system such as the parent(s), the transition specialist, the JPOs, and receiving school personnel. Community personnel should be invited to participate in the transition process as soon as they are identified. In most cases, the facility counselor will be the person who will coordinate communication between the facility, the receiving LEA, and any other identified team members. This team should meet to review the student's progress, and with student and parental input, they should decide on a specific transition into the LEA date, including educational and career/vocational goals and objectives. The facility counselor will enter the transition plan into the ALSDE Sharepoint Site once created. Until the Sharepoint Site is created, a copy of the transition plan should be kept in the student's facility records as well as the LEAs records. While in the facility, the plan should be monitored and updated once per month. When the student has transitioned back to

the LEA, identified LEA personnel, i.e. the receiving school's Problem Solving Team will conduct meetings with the student and enter progress reports at 30, 60, and 90 days along with any suggested updates.

### What is necessary to prepare a student for detention?

- 1. Copy of the student's permanent transcript (generated from the school district) containing, at a minimum, the student's
  - legal name
  - parent's or guardian's name
  - last school attended
  - date of birth
  - sex
  - race
  - home address
  - cumulative credits attempted and earned toward high school graduation
  - native language
  - immunization status
  - special education status
  - state test results
  - EL plan
  - healthcare plan.
- 2. Withdrawal form that reflects grades in progress (Example: INOW Detailed Progress Report for Each Class)
- 3. Recent copy of the student's IEP (when the student is enrolled in a Special Education program)
- 4. Academic assessment information (see list on page 4)

## How do LEAs prepare student files for detention?

Upon notification of a student's adjudication:

1. Compile and transmit information.

After the facility is informed which students will be assigned to facilities, all of the information listed in above should be compiled by LEA personnel and given to facility personnel so that the information will arrive at the facility with the transfer of the student.

This information also will assist instructional personnel with planning day-to-day educational activities for the numerous students moving in and out of detention.

The facility checklist recommends educational information from the student's "home" school or last educational placement that should transfer to the facility with the transfer of the student. (Checklist is Appendix C of this document)

## **Facility Entry Transition Process**

# What are the primary elements of the entry transition process?

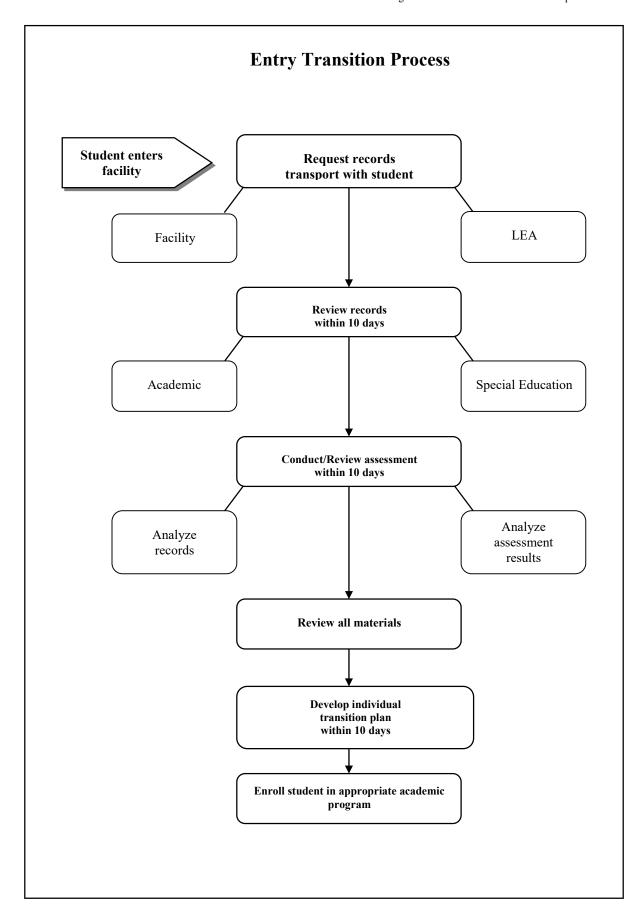
- requesting and reviewing records
- assessing students
- enrolling students
- initiating the Special Education process
- creating a transition plan.

## What needs to be accomplished?

Process	Who
Gathering Information: Gather all pertinent identifying student information including educational information. A dated, documented records request (Appendix F of this document) should be made to the last known educational provider. For information not received, follow-up requests must be made and documented. Providers may include a detention center, "home" school district, or another juvenile facility. Dated and documented follow-up requests for records not received should be maintained.	registrar or person delivering guidance services
Reviewing Information: Review all educational material received, including any information regarding special education services the student may have received. If the student has received or is receiving special education services, an special education specialist must review special education records to ensure that the appropriate special education services are in place within 10 days of a student's entry to the facility. Ensure that student educational files contain, at a minimum, a cumulative record card, which contains the student's legal name, date of birth, race, sex, date of entry, home address, name of parent or legal guardian, native language, immunization status, state testing information, and name of last school attended, any past educational records, and the student's most recent withdrawal form which reflects grades in progress.	registrar, instructional personnel, school administrator, special education specialist, or person delivering guidance services

# What needs to be accomplished?

Process	Who
<b>Assessment:</b> Academic assessments for reading, writing, and mathematics for prescriptive purposes will be reviewed and/or assessed within 10 days of a student's entry into the facility.	instructional personnel, or person delivering guidance services
Guidance Services and Planning: Each student should meet with a guidance counselor or a representative from the educational facility within 10 days of entry in order to review assessment outcomes, past educational records, transcripts, grade level, and credits earned. Using student input and, when possible, parent/guardian input, an appropriate course of study will be developed—including the identification of all diploma options available to the student. The plan will include a schedule for revision and review of educational goals and objectives. All information generated at this meeting should be documented, dated, and signed by the student.	instructional personnel, school administrator, or person delivering guidance services



## **On-Site Transition Process**

## What are the primary elements of the on-site transition process?

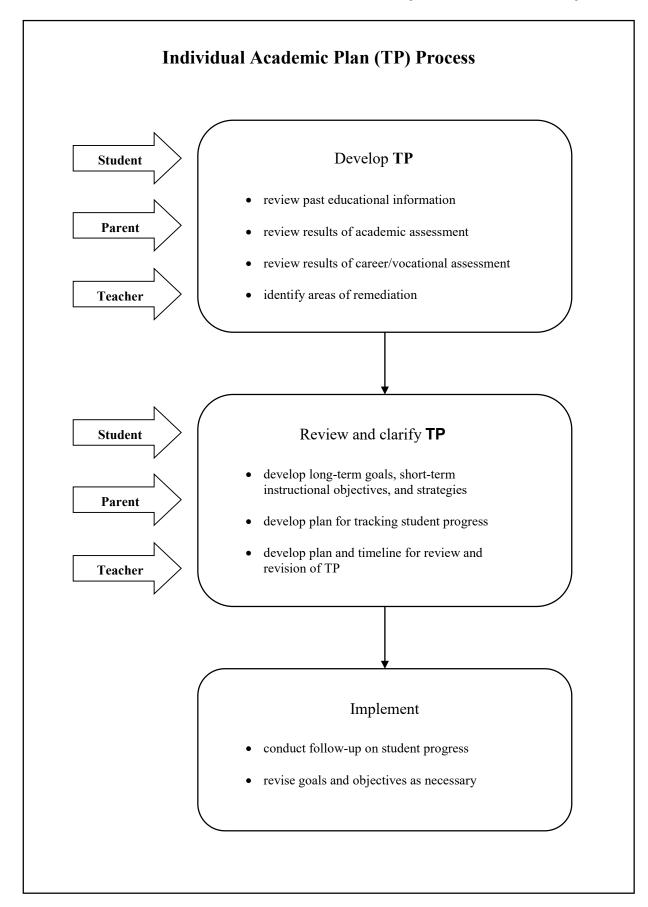
- individual academic plans
- tracking academic progress
- academic and transition planning remain fluid throughout adjudication (On-site academic expectations and transition goals may change as the student progresses.)

## What needs to be accomplished?

Process	Who
Developing Individual Academic Plans: The Transition Plan (TP) will be developed within 10 days of entry using past student educational information, including identified areas of remediation, as well as the results of the academic assessments that were administered/reviewed upon entry to the facility. The TP will include long-term educational goals, short-term instructional objectives, and strategies that relate directly to the assessed educational and remedial needs of the student, including but not limited to reading, and mathematics. This plan should also address life skills and contain career/vocational objectives. The TP will also include a schedule for determining student progress and a timeline for review and revision. The student will have input into the development of this plan and sign-off to designate agreement with the TP.	person delivering guidance services, instructional personnel, student, and parent/guardian
Using Transition Plans: All instructional personnel delivering educational services to the student will receive a copy of the student's TP. Ideally, a meeting will be held with all instructional personnel delivering educational services to a student to review and clarify the TP. Educational personnel should use the TP for instructional planning purposes and for tracking the student's progress. Educational personnel should be an integral part of the plan's review and revision.	person delivering guidance services, instructional personnel, and on-site facility administrator

# What needs to be accomplished?

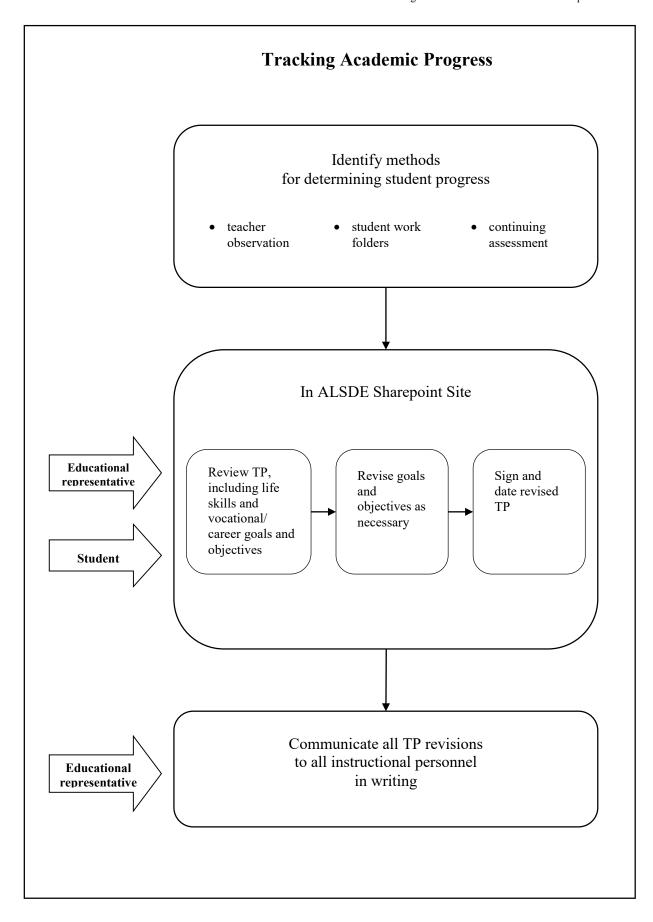
Process	Who
Special Education Process: The Special Education specialist will ensure that all IEPs for exceptional students are current. Special Education services must be provided within 10 days of student entry to the facility. All IEPs should be individualized and include all information required by federal and state laws. The Special Education specialist will ensure that all instructional personnel will have access to IEPs. Ideally, the Special Education specialist will meet with instructional personnel to review each IEP and provide ongoing supervision regarding the implementation of the IEP's goals, objectives, strategies, modifications, and accommodations.	special education specialist
<b>EL:</b> EL Students should be provided all corresponding services required by state laws.	certified EL instructor/coordinator



# **Student Progress**

# What needs to be accomplished?

Process	Who
<b>Determining Progress:</b> Educational personnel will develop methods for determining progress regarding the student meeting the specific goals and objectives outlined within his/her TP. Progress may be determined by instructional personnel observations, student work folders (portfolios), progress reports, and continuing assessment.	educational personnel
Treatment Team for Special Education: Progress toward achieving the goals and objectives in IEPs, for students in need of Special Education services, may also be reviewed progress meetings.	special education specialist



## **Facility Exit Transition Process**

## What are the primary elements of the exit transition process?

- exit staffing
- final review of the exit/transition plan
- preparing the student for exit (ensuring that there will be follow-through with educational, and employment goals after exit)
- preparing the student's community support system for exit (parent/guardian, JPO, alternative school, counselors at LEA alternative school, DHR social worker, community college, adult education program, etc.)

### What needs to be accomplished?

Process	Who
Developing Exit/Transition Plan: Educational personnel should attend all transition or exit preparation meetings. With input from instructional personnel, the student, and parent/guardian, an age-appropriate exit/transition plan will be developed that identifies, at a minimum, the student's desired diploma option; all continuing education needs and goals, including job/career or vocational training plans; and anticipated next educational placement.	student, parent/guardian, instructional personnel, lead educator, special education specialist (when indicated), and person delivering guidance services
Reviewing Exit/Transition Plan: If the "home" school does not appear to be the most appropriate setting for the student's continuing educational development, the team should make every effort to identify the most appropriate setting for the student's continuing educational development. The next educational placement for a student should be identified and a designee of the transition team, preferably the guidance representative, should be responsible for contacting the next educational placement. A representative from the next educational placement as well as any community agencies that will be involved with the student's release will be invited to attend exit transition meetings.  Facilities should make contact with the receiving school to inform the receiving school of the student's enrollment.  Students should not be withdrawn without an official	student, parent/guardian, instructional personnel, lead educator, special education specialist (when indicated), person delivering guidance services, transition specialist, community representatives, and JPO
transcript request.  If a student enters a GED program after exiting the facility, a state mandated exit interview must occur.  (Appendix B of this document)	

# What needs to be accomplished?

Process	Who
Finalizing Exit/Transition Plan: The exit transition team will meet to finalize the student's exit plan and identify a facility person who will be responsible for student follow-up. The goals, objectives, and responsibilities will be reviewed with the student and parent/guardian. This document will be dated and signed, and a copy will be given to the student on exit from the facility.	student, parent/guardian, instructional personnel, lead educator, special education specialist (when indicated), person delivering guidance services, transition specialist, JPO, and representative from next educational placement (when possible)
Placing Items in Discharge Packet: The following items will be placed in the student's discharge packet prior to the student's exit: copy of exit plan; a current permanent record card that includes a current cumulative total of credits attempted and earned, including those credits earned prior to detention; a school district withdrawal form that indicates all grades still in progress from the facility; a current IEP and/or TP; all assessment data, including any state and district-wide assessment results; academic post-testing; length of stay at the facility (including entry and exit dates); copies of any certificates earned at the facility; and examples of student work that will assist students in participating in their next educational placement. To provide a proper continuum of services, discharge packet should be forwarded to the student's parent/guardian with all of the educational information listed above. Facility personnel should keep documentation of transmittal of records (e.g., fax, mail receipts, or signatures) to person receiving information. (Checklist is Appendix D of this document)	instructional personnel, lead educator, special education specialist (when indicated), person delivering guidance services, transition specialist, and registrar

## **Exit Transition Meeting Process**

# Hold initial exit/transition meeting (close to time of student entry) and discuss:

- · diploma option
- job/career/vocational training plans
- next educational placement

 continuing educational needs and goals

### Hold 2nd exit/transition meeting

- identify family support services
- identify community support services
- identify key personnel who will provide followthrough of services
- identify most appropriate setting for continuing educational development
- develop a plan of action

## Hold final exit/transition meeting

- review goals, objectives, and responsibilities
- finalize exit/transition plan
- have student sign a dated copy of his or her final exit/transition plan
- identify a followup person
- contact receiving school or facility
- prior to discharging student, place a copy of the exit plan, a current permanent record card (with a current cumulative total of credits, including those earned prior to detention), the student's discharge packet
- file/discharge packet to transfer with the student

#### Practices of "Home" School Districts in the Transition Process

Many school districts in Alabama do not have official transition procedures in place for Adjudicated system students who are returning to their "home" school districts after detention. The detention facility must work directly with the student's "home" school guidance counselor in order to provide the student with educational transition services. It is recommended that all LEAs have an official transition process that includes a transition team. The transition team can be the problem solving team, for example.

LEAs must send records during all 12 months of the calendar year within 10 days of receipt of the official records request.

#### **Transition Planning**

#### **Entering Facility**

- Student is admitted with educational records.
- If additional information or clarification is needed, the educational staff at the facility will contact the sending school.

#### **Exiting Facility**

- Educational staff compiles educational records.
- One copy is sent to the receiving school/facility upon request from receiving school/facility.
- One copy is sent to the student/family.
- Educational staff at facility will notify receiving school/facility of student's anticipated school reentry date.

#### **Transition Meetings**

Transition meetings should be held between 90 and 14 days prior to discharge (as appropriate) and attended by

- student
- school personnel in facility
- facility personnel
- parents/guardian
- receiving school (if possible)

Participants can attend by phone.

Developing a plan for educational placement for the student is imperative at the transition meeting, enabling the educational staff at the facility to contact the appropriate receiving school with a clear plan for the student's school reentry upon request from the receiving school.

#### **Educational Records**

A checklist should be developed to ensure that all facilities send and receive the same information so that on admission or discharge students are placed appropriately, thereby eliminating the need for repeated requests to obtain student records.

#### **Mandatory Records**

- demographic information
- immunization/health issues
- transcripts
- graduation requirements
- most recent state assessment results and/or alternative testing scores
- exceptional student education eligibility with current IEP
- current disciplinary actions
- transition planning sheet (when being discharged from a facility)
- progress grades

#### Additional Records to Be Included If Possible

- interest inventory
- career inventory
- reading and math scores
- transition plan
- Interests in Kuder
- Certificates Obtained

## **Procedures for Securing Educational Records**

An official records request must be submitted to the school from the facility to ensure proper educational records are secured. When a student exits the facility the receiving school/facility must submit an official transcript request to the facility.

### Appendix A Laws

### **Compulsory Attendance Law**

http://alisondb.legislature.state.al.us/alison/codeofalabama/1975/16-28-3.htm *Ala. Code §16-28-3(1975)* 

#### Placement in Alternative Schools upon Exit of Adjudicated Facility

Any person determined to be guilty of an offense involving drugs, alcohol, weapons, physical harm to a person, or threatened physical harm to a person may be readmitted to the public schools of this state upon such conditions as the local board of education shall prescribe for preservation of the safety or security of students and employees of the local school board, which may include, but are not limited to, psychiatric or psychological evaluation and counseling.

*Ala. Code §16-1-24.1(d) (1975)* 

Prior to the enactment of the *Alabama Juvenile Justice Act of 2008*, the *Ala. Code*, 1975, required that several broad categories of children be placed in alternative schools by operation of law. See *Ala. Code*, 1975, § 12-15-71(k) – (o) (2008). The 2008 Act deleted those sections, thereby restoring the discretion of local school boards to determine the appropriate educational setting and placement of students on an individualized basis, as required by federal law. See 20 U.S.C. §1414(d) (2008); 20 U.S.C. §1412(a)(5)(B) (2008). *Ala. Code* §12-15-215(1975)

#### **Student Privacy**

http://alisondb.legislature.state.al.us/alison/codeofalabama/1975/12-15-133.htm *Ala. Code §12-15-133 (1975)* 

http://alisondb.legislature.state.al.us/alison/codeofalabama/1975/12-15-134.htm *Ala. Code §12-15-134 (1975)* 

#### Appendix B

# Student Exit Interview Form School Year Senate Bill 334, Alabama Act 2009-564 \_\_\_\_\_ Date: \_\_\_\_ Middle

#### School System: \_\_\_ School: Student Name: Date of Birth: Student ID Number: Student Grade: Participants of the Student Exit Interview: Failed High-Stakes Test Student-Staff Relations Harassment/Bullying Relationship With Fellow Students Academic Difficulties/Credit Loss Behavior Problems Dislike of School Experience Language Difficulty Parental Influence to Dropout Physical/Mental Illness Employment Entered Military Marriage Needed at Home Attendance Issues Teen Mom/Dad Discussed the student's reason(s) for dropping out of school. Discussed intervention strategies previously provided by school faculty/staff (referral form attached). Provided information regarding the negative impacts of not receiving a high school diploma, which seriously affects future employment and earning potential. Explained other negative consequences such as losing his/her driver's license. Discussed other options and opportunities provided through school programs or classes. Provided information for other available community programs. Explained other possible educational opportunities for students such as private school, church school, private tutor, community college, or GED. GED/Community College information was provided to student. \_\_\_Yes Will student take the GED? \_\_\_Yes No Uncertain If yes, where does he/she plan to attend? I acknowledge that I have been advised of the importance of staying I acknowledge that I have been advised of the importance of my child in school to receive my high school diploma. staying in school and keeping my child in school to receive his/her high school diploma. Student Signature: Parent/Guardian Name: Address: Signature: Telephone: E-mail: E-mail: Exit Interview Participants: Name: Position: Signature: Name: Position: Signature: Name: Position: Signature: Position: Signature: For a student who failed to return to school or did not officially withdraw, describe attempts to contact the student and his/her parent or guardian. Attendance/Truancy Officer Signature I acknowledge that an exit interview was conducted and the student and the student's parent or legal guardian have been advised that withdrawal (dropping out) from school shall likely reduce the student's future earning potential and increase the student's likelihood of being unemployed in the future.

Signature

Date

Principal

# Appendix C

# Checklist for Records Compilation of Students Entering Facility (Must be submitted 10 days after records request received from Facility)

Student's Name:	_ Date of Transfer of Recor	ds:
School Name:		
Record	Initials of LEA Personnel	
Copy of Cumulative Card*		
Copy of Grades in Progress (Progress		
Report)		
IEP		
Assessment Information		
EL Plan		
Healthcare Plan		
504 Plan		
Immunization Paperwork		
Four Year Plan		
Enrollment Date		
*If not included on cumulative card please in	clude the following informatio	n:
Legal Name		
Parent's or Guardian's Name		
Last School Attended		
Date of Birth		
Sex		
Race		
Home Address		
Cumulative Credits Attempted and Earned To Assessment Results	oward High School Graduation	l
**Please attach official transcript request and files.	retain a copy of this informati	on for school
Printed name of person preparing and transfer	rring files:	
Signature of person preparing and transferring	g files:	
Title of person preparing and transferring file	s:	

## Appendix D

# Checklist for Records Compilation of Students Exiting Facility (Must be submitted 10 days after records request received from Receiving School or Facility)

Student's Name:	Date of Transfer of Records:
Facility Name:	
Record	Initials of LEA Personnel
Copy of Cumulative Card*	
Copy of Grades in Progress (Progress Report	)
IEP	
Assessment Information	
EL Plan	
Healthcare Plan	
504 Plan	
Immunization Paperwork	
Four Year Plan	
Enrollment Date	
Exit Date	
Documentation of Contact with Receiving So	hool/Facility
Transition Plan	
Contact Information at Receiving School/Fac	ility
Exit Interview if Student Received or Will Pu	irsue GED
*If not included on cumulative card please inc	lude the following information:
Legal Name	
Parent's or Guardian's Name	
Last School Attended	
Date of Birth	
Sex	
Race	
Home Address	
Cumulative Credits Attempted and Earned To	ward High School Graduation
Assessment Results	
halima and a contract of the c	
**Please attach official transcript request and	retain a copy of this information for facility
files.	
Printed name of person preparing and transfer	ring files:
Signature of person preparing and transferring	files:
Title of person preparing and transferring files	:

## Appendix E

## Sample Official Transcript Request Anywhere High School

_ be withdrawn from
·
<u>.</u> .
f Receipt of Request)

Please attach a copy of this request and the checklist to the facility where records were transferred. Please maintain a copy of this request and the checklist for the school files.

## Appendix F Sample Transition Plan

The following illustration of a transition plan form is not intended to be a complete format. It is provided only to illustrate the development of a transition plan.

### **Transition Plan**

DOR DOF	Grada
Student Name  DOB DOE  Credits Earned Towards 1	Graue Dinloma:
English:	
History:	
Math:	
Science:	
Physical Education:	
Electives:	
Facility Name	
Home School	
Assessment Information	
Academic Academic	
Pre-Assessment Reading	
	Score
Date Post-Assessment Reading	_
Date	Score
Date Pre-Assessment Math	_
Date	
Post-Assessment Math	_
Date	Score
Pre-Assessment Writing	
Date	Score
Post-Assessment Writing	_ ======
Date	Score
Vocational/Career	_
Pre-Assessment	
Date	Score
Post-Assessment	
Date	Score
Learning Style	
Pre-Assessment	
Date	Score
Post-Assessment	
Date	Score
	_

Write the name of each assessment used. Document the date that the pre-assessment was administered and the score. Also document the date that the post-assessment was administered and the score.

Other Pre-Assessment Date Score Post-Assessment Date Score	
Recommended Next Educational Placement	Name the specific school or alternative program that the student will attend.
Post-Release Educational Plans	List the student's specific educational needs for literacy, high school graduation or its equivalent and/or post-secondary educational goals.
Job/Career Plans	List the specific employment that the student wishes to seek during reentry and any future job/career plans.
Technical Training Plans	List the specific technical training options the student wishes to pursue that are available to the student after release.
Community Involvement/Interaction Goal	Include strategies of how the student will interac positively with the community, such as involvement in athletics, hobbies, and volunteer projects.
Community Transition Support Systems	List community support transition support systems.
Parties responsible for implementing the plan	Forward all continuing education goals to the receiving school or facility. The student should continue to achieve the goals listed on his or her TP.
Date the plan was provided to responsible parties	