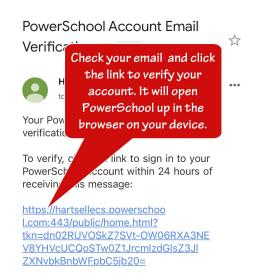
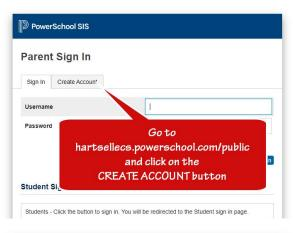


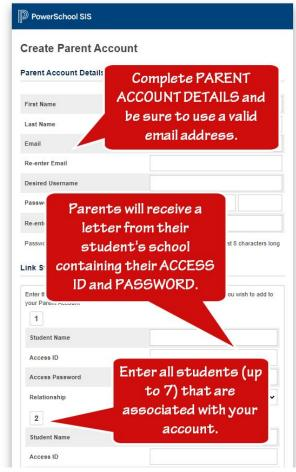
POWERSCHOOL PARENT PORTAL: SETTING UP YOUR ACCOUNT

- Go to <u>https://hartsellecs.powerschool.com/</u> public
- Click on CREATE ACCOUNT

- Enter Parent Account Details- make sure you use a valid email address.
 You will need to be able to verify later.
- Each student should bring home a letter from school with their Access ID and Password. If your child did not bring a letter home, please call the school office.
- Enter the information for each student that you are monitoring.
- You can enter up to 7 students at a time.







- After completing the account creation process, you will be prompted to check your email.
- Find your email from PowerSchool and click the link to verify your account.
- The link will automatically open up in the web browsers on your device.



POWERSCHOOL MOBILE APP

You can now access your student's information on the PowerSchool Mobile app. (download from the Apple or Google Play stores)

 You will be asked for the HCS district code (SGLJ), then click continue.



- Enter your username/password to sign in.
- If you can't remember, use the "Forgot Username or Password?" link. Schools cannot reset your username or password.

