

Glendale Unified School District

Grades 4-5 Spring 2022



Report created by Panorama Education



Summary

Topic Description	Results	Benchmark
Emotion Regulation How well students regulate their emotions.	42% ▼2 since last survey	20th - 39th percentile compared to others nationally
Growth Mindset Student perceptions of whether they have the potential to change those factors that are central to their performance in school.	61% ▼ 4 since last survey	80th - 99th percentile compared to others nationally
School Safety Perceptions of student physical and psychological safety at school.	64% ▼1 since last survey	60th - 79th percentile compared to others nationally
Self-Efficacy How much students believe they can succeed in achieving academic outcomes.	59% ▼1 since last survey	60th - 79th percentile compared to others nationally
Sense of Belonging How much students feel that they are valued members of the school community.	63% ▼6 since last survey	60th - 79th percentile compared to others nationally
Social Awareness How well students consider the perspectives of others and empathize with them.	67% ▼3 since last survey	40th - 59th percentile compared to others nationally

3,418 responses



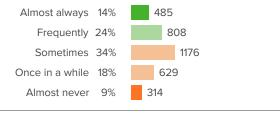
Emotion Regulation

Your average
Change

42%
3,418 responses
change
change
since last survey

How did people respond?

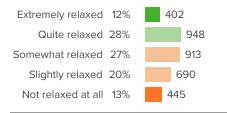
Q.1: How often are you able to pull yourself out of a bad mood?



4 from last survey

Favorable: 38%

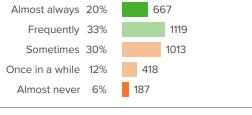
Q.2: When everybody around you gets angry, how relaxed can you stay?



▲ 0 from last survey

Favorable: 40%

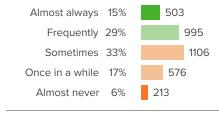
Q.3: How often are you able to control your emotions when you need to?



2 from last survey

Favorable: **52%**

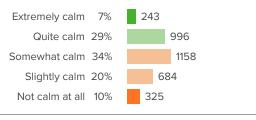
Q.4: Once you get upset, how often can you get yourself to relax?



2 from last survey

Favorable: 44%

Q.5: When things go wrong for you, how calm are you able to stay?



3 from last survey

Favorable: 36%

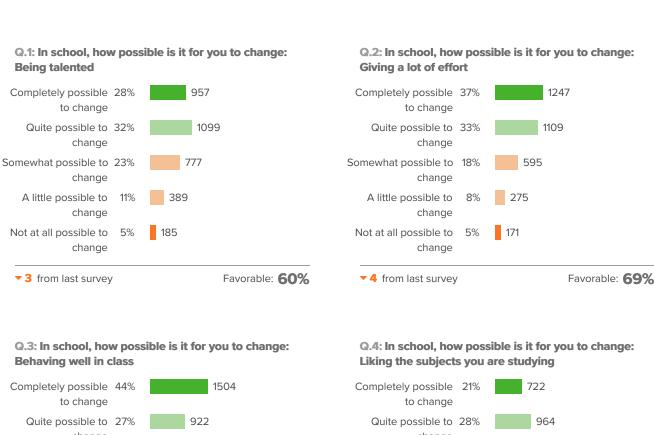


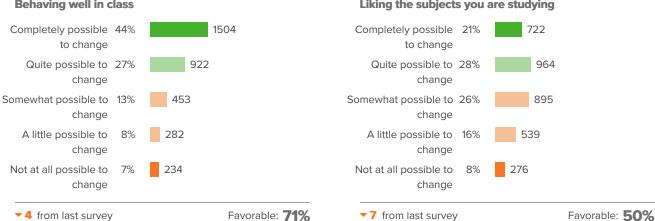
Growth Mindset

Your average
Change

4
3,418 responses
Change

How did people respond?

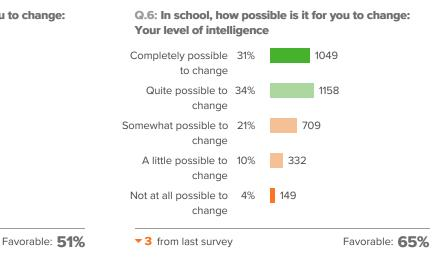






Q.5: In school, how possible is it for you to change: How easily you give up Completely possible 26% 873 to change Quite possible to 25% 865 change Somewhat possible to 22% 735 change A little possible to 16% 545 change Not at all possible to 385 change

▼3 from last survey





School Safety

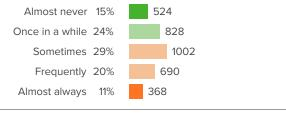
Your average Change

64%

3,418 responses since last survey

How did people respond?

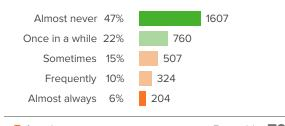
Q.1: How often are people disrespectful to others at your school?



▼ 7 from last survey

Favorable: 40%

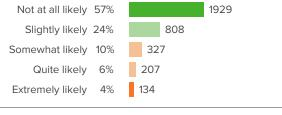
Q.2: How often do students get into physical fights at your school?



▼5 from last survey

Favorable: 70%

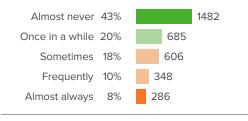
Q.3: How likely is it that someone from your school will bully you online?



1 from last survey

Favorable: 80%

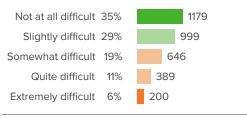
Q.4: How often do you worry about violence at your school?



▲ 5 from last survey

Favorable: **64%**

Q.5: If a student is bullied in school, how difficult is it for him/her to get help from an adult?



▼ 1 from last survey

Favorable: 64%



Self-Efficacy

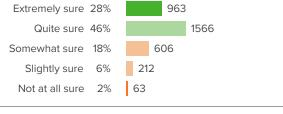
Your average Change

59%

3,418 responses since last survey

How did people respond?

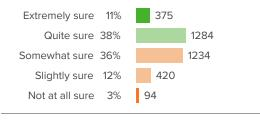
Q.1: How sure are you that you can complete all the work that is assigned in your class?



▼ 1 from last survey

Favorable: 74%

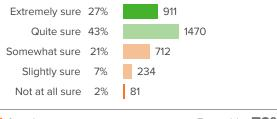
Q.2: When complicated ideas are discussed in class, how sure are you that you can understand them?



▼1 from last survey

Favorable: 49%

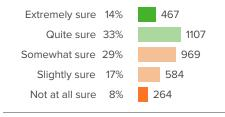
Q.3: How sure are you that you can learn all the topics taught in your class?



1 from last survey

Favorable: 70%

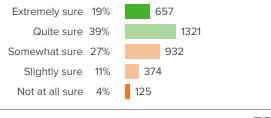
Q.4: How sure are you that you can do the hardest work that is assigned in your class?



▼1 from last survey

Favorable: 46%

Q.5: How sure are you that you will remember what you learned in your current class, next year?



▼ 1 from last survey

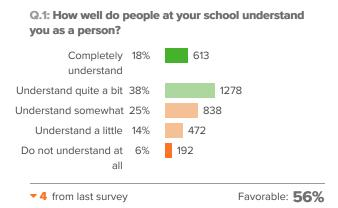
Favorable: 58%

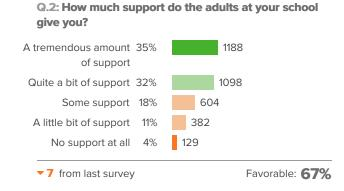


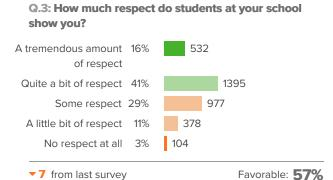
Sense of Belonging

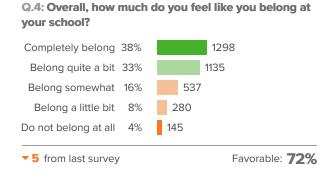


How did people respond?









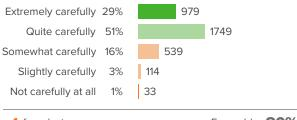


Social Awareness



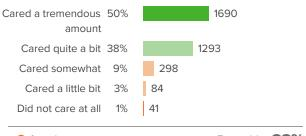
How did people respond?

Q.1: During the past 30 days...How carefully did you listen to other people's points of view?



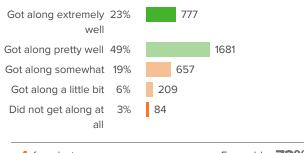
▼1 from last survey Favorable: 80%

Q.2: During the past 30 days...How much did you care about other people's feelings?



▼2 from last survey Favorable: 88%

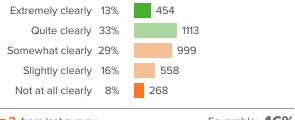
Q.3: During the past 30 days...How well did you get along with students who are different from you?



4 from last survey

Favorable: 72%

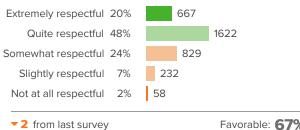
Q.4: During the past 30 days...How clearly were you able to describe your feelings?



▼3 from last survey Favorable: 46%

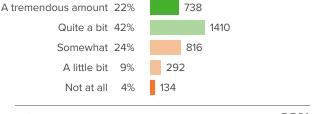


Q.5: During the past 30 days...When others disagreed with you, how respectful were you of their views?



Favorable: 67%

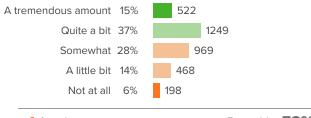
Q.6: During the past 30 days...To what extent were you able to stand up for yourself without putting others down?



4 from last survey

Favorable: 63%

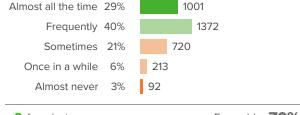
Q.7: During the past 30 days...To what extent were you able to disagree with others without starting an argument?



▼ 4 from last survey

Favorable: 52%

Q.8: During the past 30 days...How often did you compliment others' accomplishments?



2 from last survey Favorable: 70%