

### **Glendale Unified School District**

**Grades 4-5 Spring 2020** 



Report created by Panorama Education



#### **Summary**

Topic Description	Results	Benchmark
Emotion Regulation  How well students regulate their emotions.	<b>46% ▼2</b> since last survey	20th - 39th percentile compared to others nationally
Growth Mindset  Student perceptions of whether they have the potential to change those factors that are central to their performance in school.	63% 0 since last survey	80th - 99th percentile compared to others nationally
School Safety  Perceptions of student physical and psychological safety at school.	65%  1 since last survey	60th - 79th percentile compared to others nationally
Self-Efficacy  How much students believe they can succeed in achieving academic outcomes.	63% 0 since last survey	60th - 79th percentile compared to others nationally
Sense of Belonging  How much students feel that they are valued members of the school community.	65%  ▼3 since last survey	60th - 79th percentile compared to others nationally
Social Awareness  How well students consider the perspectives of others and empathize with them.	68%  ▼2 since last survey	40th - 59th percentile compared to others nationally

3,592 responses



#### **Emotion Regulation**

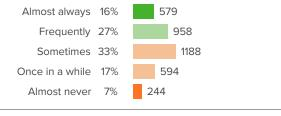
Your average Change

46%

3,592 responses since last survey

How did people respond?

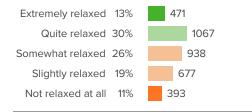
#### Q.1: How often are you able to pull yourself out of a bad mood?



2 from last survey

Favorable: 43%

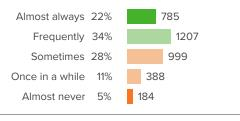
### Q.2: When everybody around you gets angry, how relaxed can you stay?



▲ 0 from last survey

Favorable: 43%

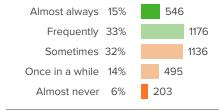
#### Q.3: How often are you able to control your emotions when you need to?



▼ 3 from last survey

Favorable: 56%

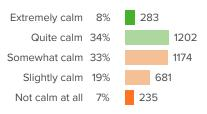
### Q.4: Once you get upset, how often can you get yourself to relax?



▲ 0 from last survey

Favorable: 48%

### Q.5: When things go wrong for you, how calm are you able to stay?



2 from last survey

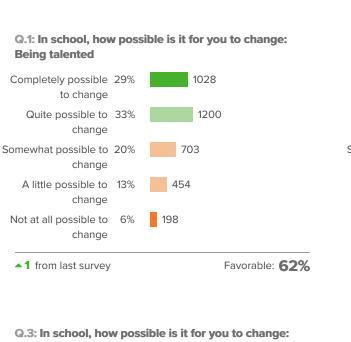
Favorable: 42%

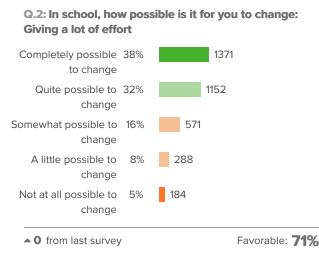


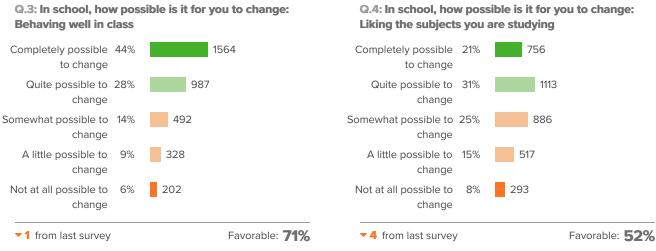
#### **Growth Mindset**

Your average	Change
63%	0
3,592 responses	since last survey

How did people respond?









# Q.5: In school, how possible is it for you to change: How easily you give up Completely possible 29% to change

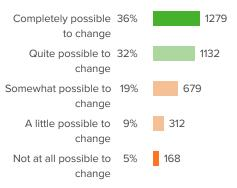


change

Not at all possible to 12% 436
change

▲ 0 from last survey

### Q.6: In school, how possible is it for you to change: Your level of intelligence



▲ 4 from last survey

Favorable: 55%

Favorable: 68%

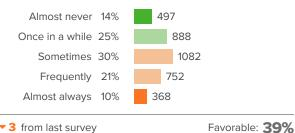


#### **School Safety**

Your average Change **65%** since last survey 3,592 responses

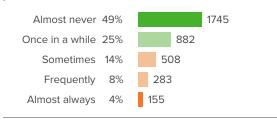
How did people respond?

#### Q.1: How often are people disrespectful to others at your school?



▼3 from last survey

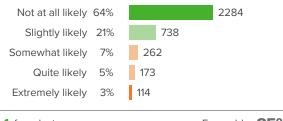
#### Q.2: How often do students get into physical fights at your school?



2 from last survey

Favorable: 74%

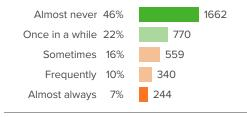
#### Q.3: How likely is it that someone from your school will bully you online?



▲1 from last survey

Favorable: 85%

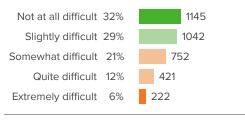
#### Q.4: How often do you worry about violence at your school?



▲ 7 from last survey

Favorable: 68%

#### Q.5: If a student is bullied in school, how difficult is it for him/her to get help from an adult?



▲ 0 from last survey

Favorable: 61%

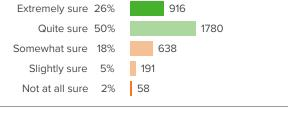


#### **Self-Efficacy**



How did people respond?

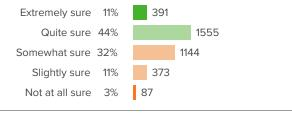
### Q.1: How sure are you that you can complete all the work that is assigned in your class?



▲1 from last survey

Favorable: 75%

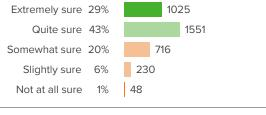
### Q.2: When complicated ideas are discussed in class, how sure are you that you can understand them?



▼1 from last survey

Favorable: **55%** 

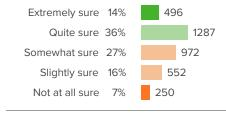
### Q.3: How sure are you that you can learn all the topics taught in your class?



2 from last survey

Favorable: 72%

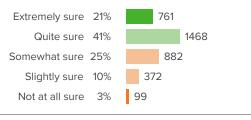
### Q.4: How sure are you that you can do the hardest work that is assigned in your class?



▲ 0 from last survey

Favorable: 50%

### Q.5: How sure are you that you will remember what you learned in your current class, next year?



2 from last survey

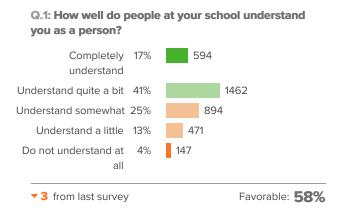
Favorable: 62%

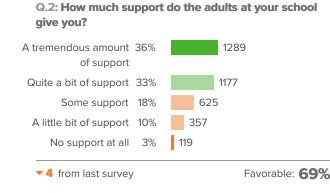


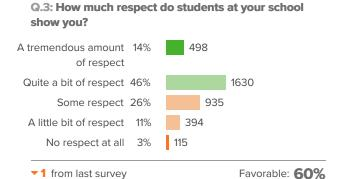
#### **Sense of Belonging**

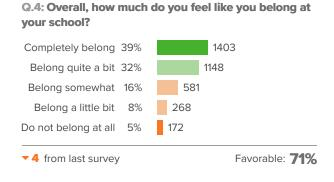


How did people respond?











#### **Social Awareness**



How did people respond?

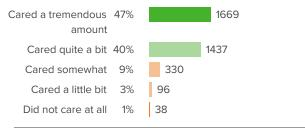
#### Q.1: During the past 30 days...How carefully did you listen to other people's points of view? Extremely carefully 25% 890 1990 Quite carefully 55%

Somewhat carefully 15% 554 Slightly carefully 120 Not carefully at all 1% 32

▼ 1 from last survey

Favorable: 80%

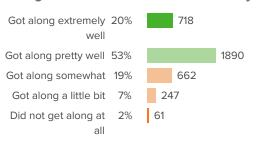
#### Q.2: During the past 30 days...How much did you care about other people's feelings?



1 from last survey

Favorable: 87%

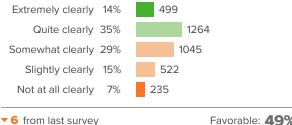
#### Q.3: During the past 30 days...How well did you get along with students who are different from you?



2 from last survey

Favorable: 73%

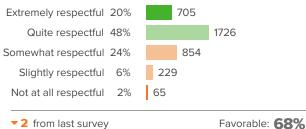
#### Q.4: During the past 30 days...How clearly were you able to describe your feelings?



Favorable: 49%

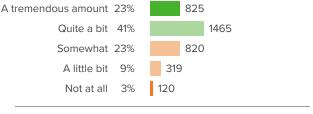


### Q.5: During the past 30 days...When others disagreed with you, how respectful were you of their views?



8%

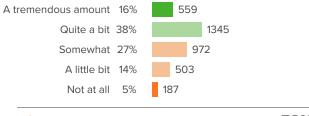
# Q.6: During the past 30 days...To what extent were you able to stand up for yourself without putting others down?



**▼3** from last survey

Favorable: 65%

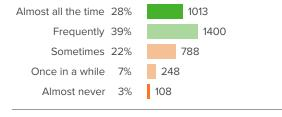
# Q.7: During the past 30 days...To what extent were you able to disagree with others without starting an argument?



**▼3** from last survey

Favorable: 53%

### Q.8: During the past 30 days...How often did you compliment others' accomplishments?



▲3 from last survey

Favorable: 68%