

Glendale Unified School District

Grades 6-12 Fall 2018



Report created by Panorama Education





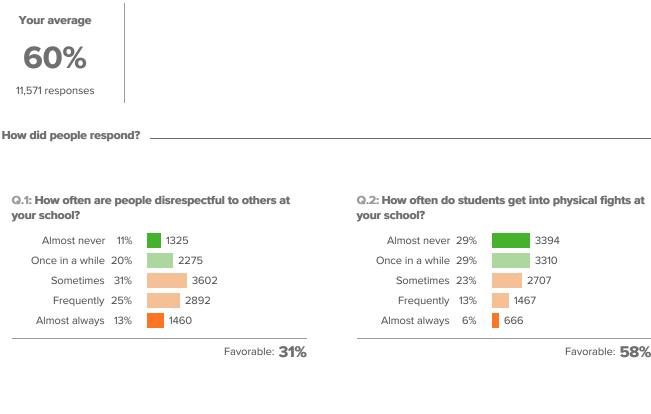
Summary

Topic Description	Results	Benchmark
School Safety	60%	
Perceptions of student physical and psychological safety at school.		40th - 59th percentile compared to others nationally
Sense of Belonging	45 %	
How much students feel that they are valued members of the school community.		20th - 39th percentile compared to others nationally

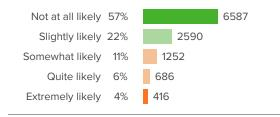
11,571 responses



School Safety

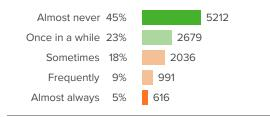


Q.3: How likely is it that someone from your school will bully you online?



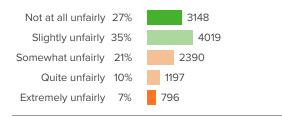
Favorable: 80%

Q.4: How often do you worry about violence at your school?



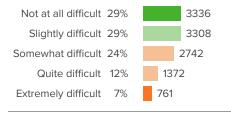
Favorable: 68%

Q.6: At your school, how unfairly do the adults treat the students?



Favorable: 62%

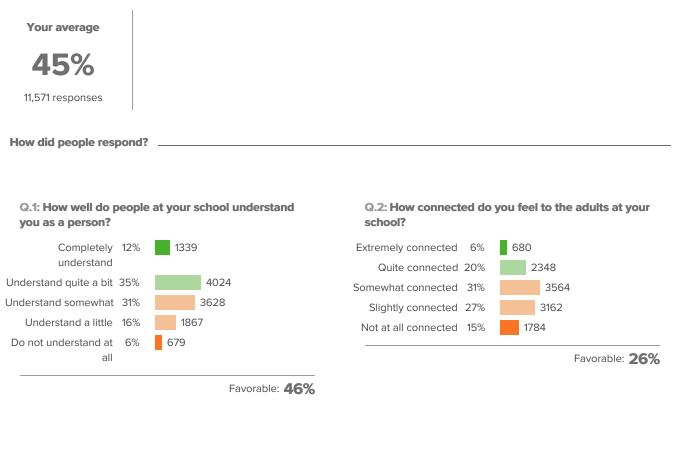
Q.5: If a student is bullied in school, how difficult is it for him/her to get help from an adult?



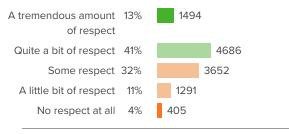
Favorable: 58%



Sense of Belonging



Q.3: How much respect do students in your school show you?



Favorable: 54%

Q.4: How much do you matter to others at this school?

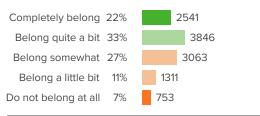
Matter a tremendous 1: amount	2%	1334	
Matter quite a bit 32	2%		3694
Matter somewhat 3	4%		3860
Matter a little bit 1	6%	1786	
Do not matter at all	7%	847	

Favorable: **44%**





Q.5: Overall, how much do you feel like you belong at your school?



Favorable: 55%