Oregon achieves . . . together!

### Students We Serve



2,312

Total Students in the Special Education Child Count

### **REGULAR CLASS**

B5A. Students placed inside regular class 80% or more of day.



68.08%

Students

Oregon target - 75.00% or more

### SEPARATE CLASS

B5B. Students placed inside regular class less than 40% of day.



6.66%

Students

Oregon target - 9.25% or less

### **SEPARATE SETTINGS**

B5C. Students served in separate public or private schools, residential placements, or homebound/hospital settings.



3.29%

Students

Oregon target - 1.80% or less

# OREGON AT-A-GLANCE SPECIAL EDUCATION PROFILE **Eugene SD 4J**

SUPERINTENDENT: Cydney Vandercar | 200 N Monroe St, Eugene 97402 | 541-790-7700 DIRECTOR OF SPECIAL EDUCATION: Kat Lange | 541-790-7828



# **Eligibility Timeline**

# **B11. SPECIAL EDUCATION ELIGIBILITY**

Students with parental consent to evaluate who were evaluated and had eligibility determined within 60 school days.

# **Improving Services**

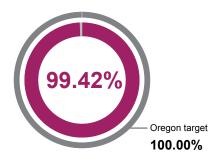
# **B8. PARENT SURVEY RESULTS**

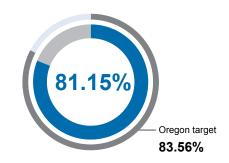
Parents who report schools facilitated parent involvement as means of improving services and results

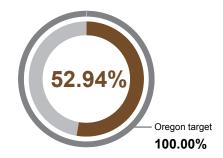
# **Transition**

### **B13. SECONDARY TRANSITION**

IEPs in effect when a student turns 16 that include post-secondary goals, transition services, and district evidence of IEP team meeting.







# Information Provided by District/Program

\*Information was not submitted for this section.

**Equity and Disproportionality** 

#### DISTRICT IDENTIFICATION

Target: No Significant Discrepancy or Disproportionate Representation

# Suspension/expulsion

B4A. Significant discrepancy in rate of suspension/expulsion for more than 10 days



NO SIGNIFICANT DISCREPANCY FOUND

B4B. Significant discrepancy, by race or ethnicity, for more than 10 days; and, policies, procedures, or practices contributed and do not comply with requirements relating to IEP development and implementation.



NO SIGNIFICANT DISCREPANCY FOUND

# Students Receiving Special Education Services

B9. Disproportionate representation of racial/ethnic groups in special education resulting from inappropriate identification



NO
DISPROPORTIONATE
REPRESENTATION
FOUND

B10. Disproportionate representation of racial/ethnic groups in specific disability categories resulting from inappropriate identification



NO
DISPROPORTIONATE
REPRESENTATION
FOUND

# OREGON AT-A-GLANCE SPECIAL EDUCATION PROFILE Eugene SD 4J

SUPERINTENDENT: Cydney Vandercar | 200 N Monroe St, Eugene 97402 | 541-790-7700 DIRECTOR OF SPECIAL EDUCATION: Kat Lange | 541-790-7828

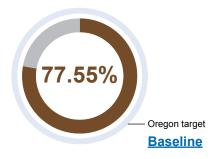
**Academic Success** 

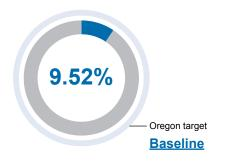
### **B1. GRADUATION RATE**

Students with IEPs earning a regular or modified diploma

### **B2. DROPOUT RATE**

Students with IEPs who drop out.





#### **Outcomes**

# **B14A. HIGHER ED**

Students with an IEP who enrolled in higher education within one year of leaving high school.

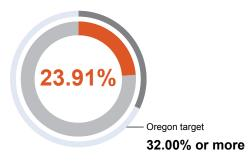
### **B14B. HIGHER ED/EMPLOYED**

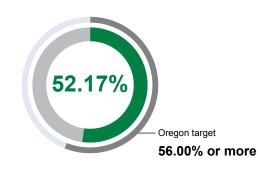
Students with an IEP who enrolled in higher education or were competitively employed within one year of leaving high school.

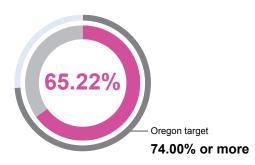
# B14C. HIGHER ED/TRAINING/EMPLOYED

Students with an IEP who enrolled in higher education, enrolled in post secondary education/training or were competitively employed or had other employment within one year of leaving high school.

2020-21







# Individualized Education Program (IEP)

A written statement for a child with a disability that is developed, reviewed, and revised by an IEP Team.

# **Special Education (SE)**

Special education means specially designed instruction, at no cost to the parents, to meet the unique needs of a child with a disability.

District website: www.4j.lane.edu



# OREGON AT-A-GLANCE SPECIAL EDUCATION PROFILE Eugene SD 4J

2020-21

SUPERINTENDENT: Cydney Vandercar | 200 N Monroe St, Eugene 97402 | 541-790-7700 DIRECTOR OF SPECIAL EDUCATION: Kat Lange | 541-790-7828

# **Academic Achievement**



- Participation Rates for Students with IEPs
- Oregon target: Baseline

# **B3B: Regular Assessment**

- Proficiency Rates for Students with IEPs
  Meeting or Exceeding Grade Level
  Academic Achievement Standards
- Oregon target: Baseline

### **B3C: Alternate Assessment**

- Proficiency Rates for Students with IEPs
   Meeting or Exceeding Alternate Academic
   Achievement Standards
- Oregon target: Baseline

# **B3D: Gap in Proficiency**

- Gap in Proficiency for Students with IEPs and All Students Against Grade Level Academic Achievement Standards (Goal is to be less than or equal to Oregon target)
- Oregon target: Baseline

