

### Local Control And Accountability Plan Educational Partner Meeting

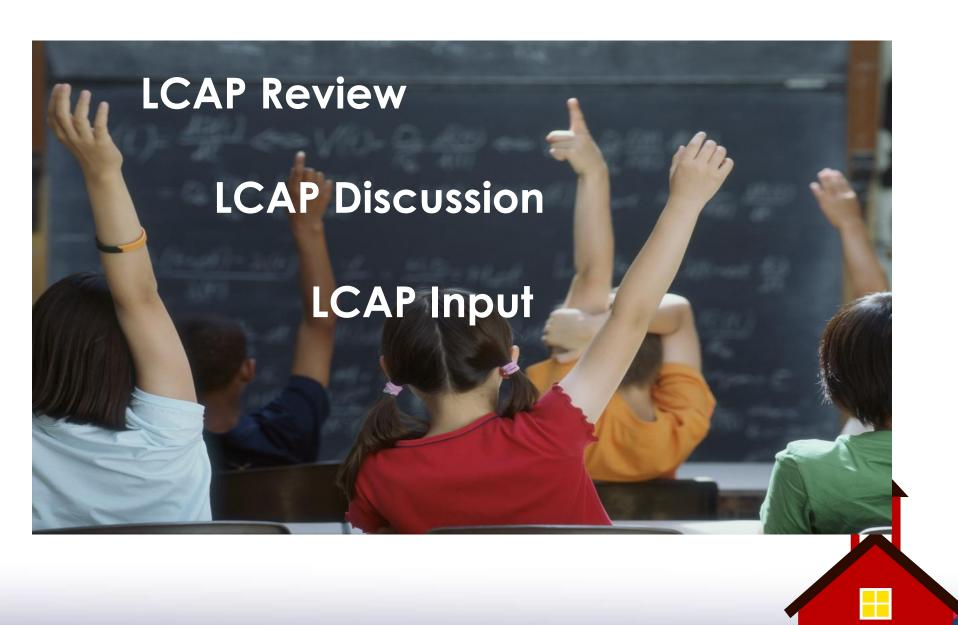
May 9, 2023

# Welcome & Program Business Randy Dhindsa and Jennifer Tully

 Review and Approval of PAC March Minutes

# Local Control Accountability Plan (LCAP) Annual Update Dr. Pa Vue





### **Public Comment Period**

April 28, 2023 – May 24, 2023


### **LCAP**

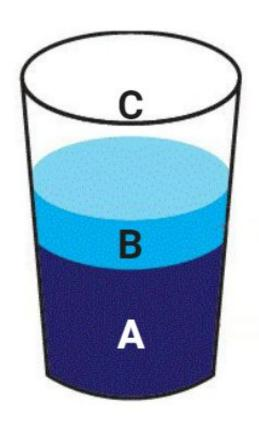
- Local Control Accountability Plan
- Local Control Funding Formula
- 2022-2023 LCAP Goals and Actions/Services
- Successes/Areas of Need
- Educational Partners' Feedback
- New and Revised Actions/Services
- Next Steps



### Local Control Accountability Plan (LCAP)

- The LCAP is a three-year plan that was first adopted in June 2014.
- English Learners (EL), Foster Youth (FY), and Low-Income (LI) students.
- It is updated annually and modified based on the evaluation of student performance and educational partner feedback. Educational partners include pupils, parents/guardians, community members, and personnel.
- Each year, the Governing Board takes action on the updated LCAP at its June meeting





#### Concentration Grant



Additional Funds given to any school district whose percent of qualifying students English Learner (EL), Foster Youth (FY), and Low-Income (LI) students exceeds 55%.

\$0



#### Supplemental Grant

Based on the district's number of unduplicated English Learner (EL), Low-Income (LI), and Foster Youth (FY) students.

\$42,804,252



#### **Uniform Base Amount**

Equal amount provided to every district based on the average daily attendance rate and is intended to fund all general operating expenses.

\$447,075,593

## Local Control Funding Formula (LCFF)

### 2022-2023 LCAP ACTIONS/SERVICES



- GOAL 1: MAXIMIZE ACHIEVEMENT FOR ALL STUDENT \*31 actions/services
- GOAL 2: OPERATING WITH INCREASING EFFICIENCY AND EFFECTIVENESS

\*14 actions/services

 GOAL 3: HIRE, DEVELOP, SUSTAIN, AND VALUE A HIGH-QUALITY DIVERSE WORKFORCE

\*2 actions/services

### Successes

- All focus groups (EL, FY, and SED) grew on one or more academic indicators
- 60.3% of our EL students are making great progress toward English language proficiency. Our students performed 10% above the state average of 50.3%.
- In the area of ELA our students scored a "high, two bars above the state average of a low.
- We continue to maintain a "very high" graduation rating, two bars above the state average of medium.
- 2 of our middle schools were Designated National Schools to Watch
- 2 of our schools were named National Blue Ribbon Schools
- 28 of our schools received the Pivotal Practice Award
- 11 of our schools received the Bonner Character Award
- 18 of our schools received the California PBIS Coalition Award
- 8 of our schools received the Civic Learning Merit Award

- 2 of our employees were Fresno County Educator of the Year Recipients
- In the area of Athletics, we received 2 state athletic team titles, 11 state individual champions, 21 valley titles, 24 league titles, and 6 consecutive state wrestling championship titles for Buchanan High School
- We received 12 Band of America member selections for the New Year's Day 2022 Rose Parade to band students from across the district
- Increase in student and parent overall safety satisfaction
- EL, SED increase in student overall connectedness
- FY remained the same in student overall connectedness
- Increase in parent overall connectedness/involvement

# Areas of Need

- Improvement for EL, FY, and SED on academic progress indicators
- Improvement for EL, FY, and SED in chronic absenteeism
- Improvement for EL, FY, and SED in CTE pathway completion & A-G completion rates
- Improvement for FY on graduation rate and suspension rate

### EDUCATIONAL PARTNERS' FEEDBACK

PARENTS/GUARDIANS • PERSONNEL • PUPILS • COMMUNITY MEMBERS

**Feedback Themes** 



Social-Emotional Support



Class Size Reduction



Academic Support



Student Engagement

### New and Revised Actions/Services 2023-2024 LCAP



**NEW ACTION** 

Elementary Counselors to support social-emotional needs



#### REVISED ACTION

Addition of a Visual and Performing Arts (VAPA) Coordinator, support staff, and a Teacher on Special Assignment



INCREASE IN PROPOSED EXPENDITURES

Behavior Consultation Team

### Next Steps



## Questions

# Career Technical Education (CTE) Update Dr. Gregory Lomack



#### IMPROVES SUCCESS IN COLLEGE



- 92% of CTE concentrators in CA are more likely to attend college or a post-secondary program
- 600,000 high school students enroll in dual credit CTE courses to earn college credit
- More likely to stay in college

50 COURSES MEET UC & CSU A-G REQUIREMENTS

#### IMPROVES SUCCESS IN WORK & LIFE



- 95% of CTE students who did not go to college worked for pay within two years of graduation
- Provides skills in critical thinking, communication, team work, citizenship, integrity and ethical leadership, research tools, creativity and innoyation

23 DUAL ENROLLMENT COURSES

#### ASSOCIATION FOR CAREER & TECHNICAL EDUCATION



- 726,000 open jobs in trade, transportation, manufacturing and utilities
- 3/5 of the fastest growing occupations are in health care
- 30% of all job openings by 2020 will require some college or a two-year associate degree

148 SECTIONS



#### CTE TREND DATA

	2023-2024	2022-2023	2021-2022	2020-2021	2019-2020	2018-2019
Enrollment	3,935/12,741	3,675/12,060	3,244/13,512	3,823/13,197	3,934/13,213	3,501/13,075
	30.8% of	30.4% of	24.0%	28.9%	29.7%	26.7%
	total HS	total HS				
	enrollment	enrollment				
	(projected)					
Industry		200	207	168	337	277
Partners						
Dual		23	13	15	15	15
Enrollment						
Certifications		58	58	54	58	62
Community		90 projected	95	78	125	84
Classroom		907 900				
Participation						

# Committee Recognition Robyn Snyder

# Public Comments Randy Dhindsa and Jennifer Tully

### Meeting Evaluation



# Thank you for your service and participation this year!

