


Starting, Steering and Stopping

ADTSEA 3.0 Curriculum





Unit 3 Overview

- Starting the engine and moving the vehicle forward
- Steering
- Moving to curb/side of road and entering the roadway from a curb
- Stopping and securing the vehicle
- Backing the vehicle





Starting the Engine and Moving the Vehicle Forward



- The topics covered in this video include:
 - Starting the engine of the vehicle.
 - Moving the vehicle forward.



View Starting the Engine & Moving the Vehicle Forward



Starting the Engine and Moving the Vehicle Forward



Video Review

- 1. What are the first two things you should do before starting the engine?
- 2. How should your foot be placed on the brake?



Starting the Engine



Parking brake/ gear in park



Turn key clockwise and release key



Turn on headlights



Moving the Vehicle Forward



Shift to drive "D"



2 NILLORK STANKE STEILIN

Release brake and press gently on accelerator

Steer as needed





Three Levels of Acceleration

- Engine acceleration
- Light acceleration
- Aggressive acceleration





Steering



- The topics covered in this video include:
 - Hand position on the steering wheel.
 - Different steering techniques.



View Steering Video



Steering



Video Review

- 1. What kind of steering should you use for gentle turns?
- 2. What kind of steering should you use for sharper turns?





Hand Position

9 and 3 o'clock

Lower hand position at 8 and

4 o'clock





Hand to Hand or Push/Pull Steering



Hand position



Push up



Pull down



Push / pull





Hand over Hand Steering



Hand position



Hand over



Hand



Continue





Entering a Roadway from a Curb



- The topics covered in this video include:
 - How to enter a roadway from a curb.



View Entering a Roadway from a Curb Video



Entering a Roadway from a Curb



Video Review

- 1. Why is it important to have a clear lane before entering the roadway?
- 2. Why can't you see the travel lane to the left of your vehicle very well from inside the vehicle?





Entering a Roadway from a Curb



Signal and check traffic



Release brake, accelerate gently



Identify safe gap in traffic



Steer into intended path





Moving to Curb/Side of Road



Check mirrors




Signal, release accelerator and press brake pedal



Steer gently toward curb, use reference points





Stopping and Securing the Vehicle



- The topics covered in this video include:
 - How to bring the vehicle to a smooth, complete stop.
 - How to secure the vehicle after driving.



View Stopping & Securing the Vehicle Video



Stopping and Securing the Vehicle



Video Review

- 1. What is the key to smooth stopping?
- 2. What should you do while you are stopped and why?
- 3. What can the brakes help with if your vehicle is struck from behind?





Three Levels of Braking

- Coasting
- Controlled braking
- Threshold braking



How to Stop the Vehicle



Check traffic in mirrors



Ease off accelerator



Gradually press down on the brake pedal



Securing the Vehicle for Parking



2



Foot on brake

Set parking brake

Shift to park "P"



Turn off headlights/ accessories



Turn ignition off



Lock doors





Backing



- The topics covered in this video include:
 - How to back in a straight line.
 - How to back while turning.



View Braking Video



Backing



Video Review

- 1. Where should you place your hands when backing straight?
- 2. What should you do while stopped before backing and turning out of a driveway or parking space?



Backing Straight



Check for objects to rear



Foot on brake



Shift to reverse



Steering wheel 12 o'clock, turn body to rear



Move backward at slow speed, look to rear until stopped



Backing and Turning



Check for objects to rear



Shift to reverse and signal



Steering wheel both hands, turn body to rear




Move backward at slow speed, steer in direction of turn



Check front and rear, continue backing, start to straighten





Unit Review

In this unit, you learned:

- How to start the engine and move the vehicle forward.
- The different techniques of steering a vehicle.
- How to move the vehicle to the curb/side of road and enter the roadway from a curb.
- How to stop and secure the vehicle.
- · How to back the vehicle.

