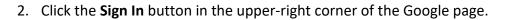
In order to access different online learning requirements, you'll need to be aware of how to log in to several programs, mainly, Microsoft Office 365, Google Apps and Canvas. Please see below instructions and explanations on how to login and use each program.

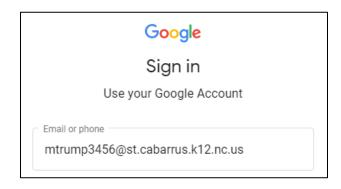
Google Apps

1. Go to Student Links on our school webpage or http://www.google.com

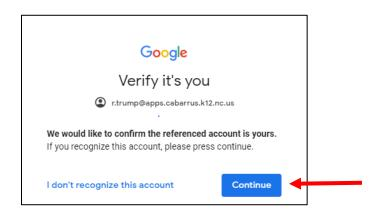




 Login using your school <u>username@st.cabarrus.k12.nc.us</u> - your password is your school lunch number. For example: <u>mtrump3456@st.cabarrus.k12.nc.us</u> See below:



4. You may see the screen below, click the **Continue** button.



5. Once logged in, you will see 3 rows of 3 dots (some call it the "hamburger") next to where the Sign In button was.Click on them and you will now see applications that you may be using with some of your teachers such as:











- <u>305</u>
- Office 365
- 1. Go to **Student Links** on the school webpage or <u>https://portal.office.com</u>
- Login using your school <u>username@cabarrus.k12.nc.us</u> your password is your school lunch number. For example: <u>mtrump3456@cabarrus.k12.nc.us</u> (NOTE, there is NO st in this login)

Microsoft			
Sign in			
mtrump3456@cabarrus.k12.nc.us			
No account? Create or	ie!		
Can't access your account?			
Sign-in options			
	Back	Next	

3. You'll be re-directed to the District login page. Login using the same method as above.

	Sign in with your organizational account
	mtrump3456@cabarrus.k12.nc.us
	•••••
\rightarrow	Sign in

4. You will now see applications that you may be using with some of your teachers such as:





<u>Canvas</u>



- 1. Go to our school webpage and click the **Canvas** button on the right sidebar.
- 2. Login using your school <u>username@cabarrus.k12.nc.us</u> your password is your school lunch number. For example: <u>mtrump3456@cabarrus.k12.nc.us</u>

Sign in with your organizational account
mtrump3456@cabarrus.k12.nc.us
•••••
 Sign in