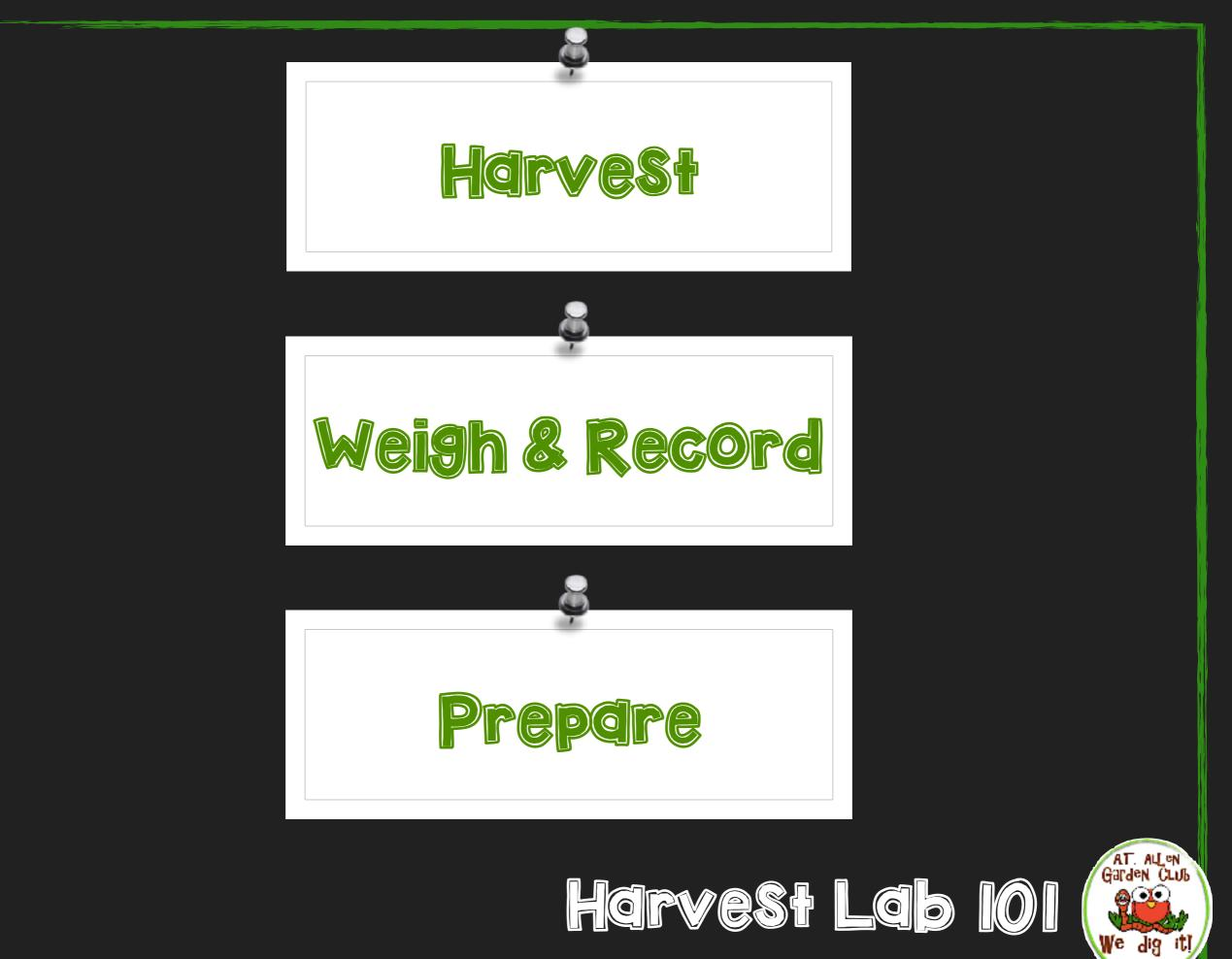


Harvest Lab IOI

FLEX Gerden Module #5



















Pick Produce Properly



















Rinse / Wash





















There are many methods to harvesting the wide variety of produce in the ATA garden. Some produce requires gloves and/or tools while others can be harvested with your bare hands. Always keep the produce varieties separated in different containers as you harvest. This will help save time when you are ready to weigh & record each variety. It also prevents damage as some produce is more tender than others and we would not want to damage our produce. To learn more about harvesting the plants in your adopted bed click <u>HERE (Plants 411)</u> and <u>HERE (Grade-Level List)</u>.









Separate Produce Varieties











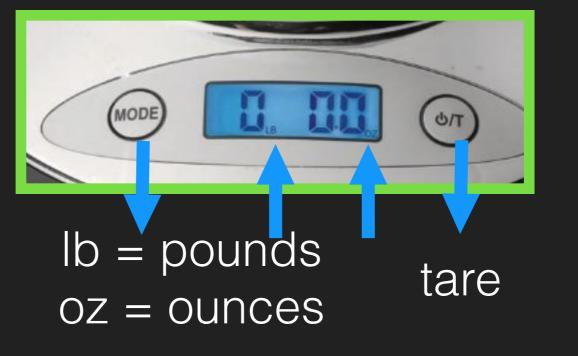






Prepare the Scale













Access Weigh-In Recording Sheet

Weigh & Record





AT. ALLEN Garden Club

We





MODE

U/T

AT. ALLEN Garden Club

We dig



Enter Data (Weigh-Recording Sheet)

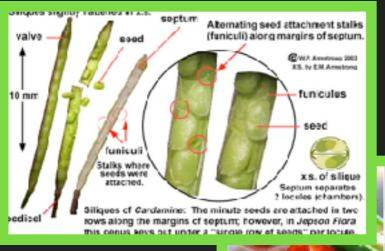
	n Recording Sheet - 20 Format Data Tools Add-or		edit v is on Nove	mber 2. 2017
→ ➡ ➡ 100% → \$	% .0 .00 123 - Aria	10	- B <i>I</i>	<u>କ_A</u> 🗟 E
Date				
А	В	c	D	E
Date	Produce Name	Pounds	Ounces	GRAND TOTAL
7/3/16	cucumbers	6	13.5	
7/3/16	tomatoes		12.7	
7/3/16	butternut squash	1	6.8	
5/15/17	lettuce mix	1		
A	В	-	-	-
Date	Produce Name	Pounds	Ounces	GRAND TOTAL
		299.1	1293.5	379.94375







Enjoy OR Distribute





Class Tasting



Investigation Local Hdrvest Ldb



Student Raffle © School Office © Local Food Bank

